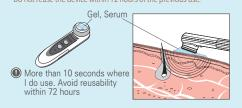


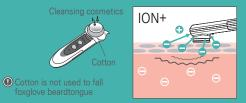
1) Ultrasonic function

- . Remove the makeup thoroughly with cleanser. The effectiveness
 - Push the Select button once to light up the ultrasonic lamp which starts ultrasonic vibration. (If not used, the light is automatically turned off in one minute.) I. Please select a button among High/Medium/Low levels.
 - For use on sensitive skin, please select level Low (LO). Please rub the device on the skin slowly in circular motion from inner part toward the outward (or from the top downward).
 - Press the Select button for two seconds to turn the device off. The device is automatically turned off if left unused for one minute.
 - . The ideal time limit to use the device on the whole face is ten minutes. (The device is automatically turned off after 12 minutes.)

of the device can be reduced if the makeup is not thoroughly removed. Put ample amount of common gel on the top of the device.

8. Remove moisture on the device after use. Do not use on one spot for more than ten seconds. (Rub it in circular motion.) Do not reuse the device within 72 hours of the previous use.

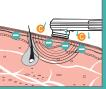




ON-O Cotton is not used to fall

④ Iontophoresis facilitator (Ultra sonic &(-)ion)





Device description

(1) The width of the top part is adjustable to different faces. Different widths of the top of the device can be selected for

facial massage.

2 Ultrasonic 1MHz capacity

The micro vibration of one million ultrasonic waves per second is effective in relieving the pain in joints and shoulder muscles among others.

3 Long-lasting use

Ultrasonic function use may last approximately one hour and ion function for seven hours

④ Safe design

There is a feature through which only the user can start the device. 5 Automatic turn-off function

~ ~

The ideal time limit to use the device on the whole face is approximately ten minutes. The device is automatically turned off after 12 minutes.

Safety alert

- An alert buzzer sound is on when using ultrasonic or ion function for one spot for more than ten seconds.
- Please change the spot when you
- hear the sound to maintain healthy skin.

- his product is not a medical device. xcessive use of it may lead to inappropriate results. lease do not use it more than two times a day Do not use continuously), not more than three times a week.
- ly weight : 119g arging time : Max. 3 h
- h the surrounding environ

Device features

1. What is ultrasonic function?

The micro vibration of 1MHz (one million per second) and thermal function of the device help make your skin clear and healthy.

2. What is lontophoresis?

Iontophoresis is a method to transfer medical ion through the skin or membrane into the body using a direct current. The ion temporarily relieves skin barriers so that the ionized ingredients can penetrate deep into the skin. It is effective when used together with Vitamin C-based skin toner.

Performance of ANYMI SONIC's been proven by performance test

Laboratory : Wonkwang Health Science University Test period : March 26, 2007~April 9, 2007 Result: As the result of current characteristic test it's determined that current is possible to iontophoresis because the single-phase rectangular wave output.

Excessive use of the ultrasonic device may compromise your hea Safety Instructions

- 1. The device works only when the lower contact part is properly covered by the hand and the top part touches the skin.
- 2. Do not place the top part of the device too long on one spot. `
- ① Please do not use on one spot for more than ten seconds. Please adjust to level Low when used for sensitive areas and use the device for a short period of time only.
- 2 Please do not use (-)(+) ion function on one spot for more than ten seconds. Using the device longer than ten seconds on one spot can be harmful.
- 3. Please thoroughly remove moisture on the device after use and store it dried.
- 4. Please immediately remove any foreign substance on the top of the device.
- 5. Do not place any heavy object on the device or cord.
- 5. Do not put pressure on the device or throw it.
- 7. If unused for a long time, please store the device in a cool place after charging approximately 50 minutes.
- 8. Please recharge the device once in every six months at least to prevent excessive discharge.
- Aged batteries are not subject to warranty.
- 10. The batteries for the device can wear out out in its performance if left excessively charged or discharged.

- 1. Plug adapter into the charging socket of AC adapter installed at the bottom of the device.
- 2. Plug in the adapter plug into the outlet.
- When the red charging lamp is turned green, charging is complete.
- 4.Unplug when the charging is complete.
- 5. Do not use the device when charging, it can cause malfunction in the device or electric shock due to skin toner leak into the charger.
- Please charge the device when using it for the first time.
- 7. Please store the device in a cool place when unused for a long time.

Checklist before requesting for A/S

- O. I can't turn the device on even when the Select button is pushed. A. Please press it for two seconds to switch it on A. The battery may not be full. Please recharge it fully

- A. The top of the device might not have touched the skin. Please check whether the protection film is removed. Apply some liquid or gel on the skin. A. The connection may be incomplete. Please hold the lower contact part well with the hand.
- O. I felt skin irritation during or after use of the device. A. Lower the level to LO (Low). A. Stop using the device if the irritation gets worse.

- Q. Can Luse the device every day?
 A. (+), (+) ion functions can be used every day.
 A. If ultrasonic and ion functions are used together at the same time, please refrain from using it for the next 72 hours



riouuciname	
Duration of Warranty	One year from the date of purchase
Date of Purchase	year m d Be sure to fill in the date of purchase. If the date of purchase is not written, the warranty may become invalid

ILWOO B/D, 21,Saneop-ro 7beon-gil, Ojeong-gu, Bucheon-si, Gyeonggi-do,Korea TEL: +82-2-839-2011 www.pmkor.com

Sangga 5dong 213, Sinheung-ro, Wonmi-gu, Bucheon-si, Gyeonggi-do, Korea (Joong Dong We've The State) TEL: +82-1800-6240 www.anymi.co.kr

